



# **CFWS-1** CHEM-FEED® Wall Mount Simplex Skid System

#### Features

- > Chemically resistant polyethylene structure
- > Leak free, threadless connections
- > Pressure Relief Valve protects the system from over-pressurization
- > Check Valve protects the user from back-flow
- > Optional Flow Sensor for monitoring chemical flow
- > Included handles for easy installation

Video link:

## Highlights

Piping

PVC Schedule 80 (optional CPVC, PVDF, and CHEM PROLINE®)

## Frame material Polyethylene

**Pressure** 150 PSI (10.3 bar)

Mounting position Wall

## Compatibility

A1, A2, A3, A4, CD1, C2, C3, CD3

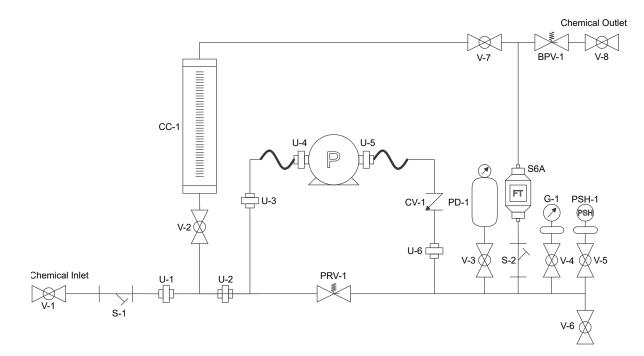
**Warranty** 2 Years



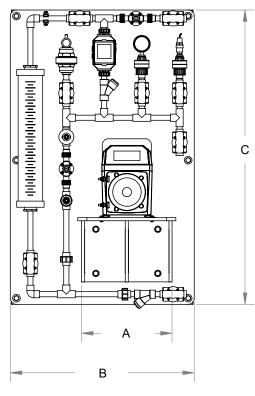
## **Engineering Specifications**

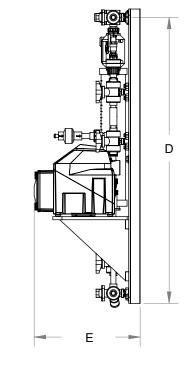
Skid	Chemically resistant polyethylene structure			
Rump (acid constately)	FLEXFLO <sup>®</sup> A1, A2, A3 or A4 peristaltic pumps			
Pump (sold separately)	CHEM-FEED <sup>®</sup> CD1, C2, C3 or CD3 diaphragm pumps			
Piping	1/2" PVC Schedule 80 (optional CPVC, PVDF, CHEM PROLINE®)			
Seals	FKM seals (optional EPDM)			
Tubing (T)	Reinforced braided PVC, 200 psi max, certified NSF 51 / 61. The pump inlet and outlet flexible tubing connections are terminated to half unions and secured to the barbed fitting with stainless steel clamps. (Optional: 1/2" PTFE, 1/4" PE, 1/4" PTFE)			
Tubing Clamps	300 series SS band, 400 series SS screw			
Unions (U)	PVC body, schedule 80 (optional CPVC, PVDF)			
Ball Valves (V)	True unions, PVC body, PTFE shaft bearings and seats (optional CPVC, PVDF)			
Pressure Relief Valve (PRV)	PVC body, PTFE primary diaphragm seal. Non-wetted components: EPDM secondary seal, zinc plated steel spring, stainless steel external hardware, HDPE pressure adjustment screw. Infinite adjustment from 10-150 psi. (optional CPVC, PVDF)			
Calibration Cylinder (CC)	PVC body, PVC end caps, 1/2" PVC pipe outlet vent. Available volumes: 3 GPH (100ml), 8 GPH (250ml), 16 GPH (500ml), 32 GPH (1000ml), 64 GPH (2000ml), and 128 GPH (4000mL). (Optional Glass)			
Pulsation Dampener (PD)	CPVC body,10 cubic inch volume (optional PVDF)			
Gauge W/Guard (G)	Gauge: liquid filled stainless steel with blowout plug, bottom mount, 1/4' NPT theads. Available pressure ranges: 0-30 psi, 0-100, psi, 0-200 psi. Guard: PVC body, temperature compensated oil filled. (optional CPVC, PVDF)			
Check Valve (CV)	PVC body. Cracking pressure: 1.0-1.5 psi Maximum working pressure: inlet = 150 psi, back = 100 psi (optional CPVC, PVDF)			
Flow Sensor (S6A)	Available Flow Ranges: 10 - 5,000 ml/min, 100-10,000 ml/min			
Y Strainer (S)	PVC body, 1/32" Mesh (optional CPVC, PVDF)			
Pressure Switch (PSH)	316 Stainless Steel			
Back-Pressure Valve (BPV)	PVC body, 0-150 PSI Range (optional CPVC, PVDF)			
Universal Mounting Blocks	PA 12			
Pump Mounting Brackets	316 Stainless Steel			
Skid Mounting Strut	FRP			
Mounting Hardware	304 Stainless Steel			
Maximum Working Pressure	150 psig (10.3 bar)			
Operating Temperature	14 °F to 115 °F (-10 °C to 46 °C)			
Maximum Overall Dimensions	30" W x 48" H x 17.29" D (76.2W x 121.9H x 43.9D cm)			
Skid Weight	45 lb. (Not including pump)			
Approximate Shipping Weight	230 lb. (105 kg) (Pumps ship separately)			
Approximate Shipping Dimensions	17" x 32" x 50" (Pumps ship separately)			

## **Piping and Instrumentation Diagrams**




#### Dimensions





Dim	Inch	cm	_	Dim	Inch	cm
Α	14.75"	37.5		D	46.63"	118.4
В	30.00"	76.2		Е	17.29"	43.9
С	48.00"	121.9				



**NOTES:** When ordering pumps for skids, pump head orientation is standard LEFT facing only. Terminal Boxes quoted and mounted separately. All skids are pressure tested prior to shipment. Pumps are puchased and shipped separately. Contact factory for quote/pricing on 5-point performance testing. Reference Adapter Kits Sheet 85000-198 when ordering with pumps utilizing "M = 1/2"MNPT " or "F = 1/2"FNPT" connections.

P.N. #85000-180 CWS-1 REV 3 20240227

5300 Business Drive, Huntington Beach, CA 92649 TEL 714-893-8529 | FAX 714-894-9492 | www.blue-white.com | sales@blue-white.com

